# Golf Rate Analysis

5/8/2023

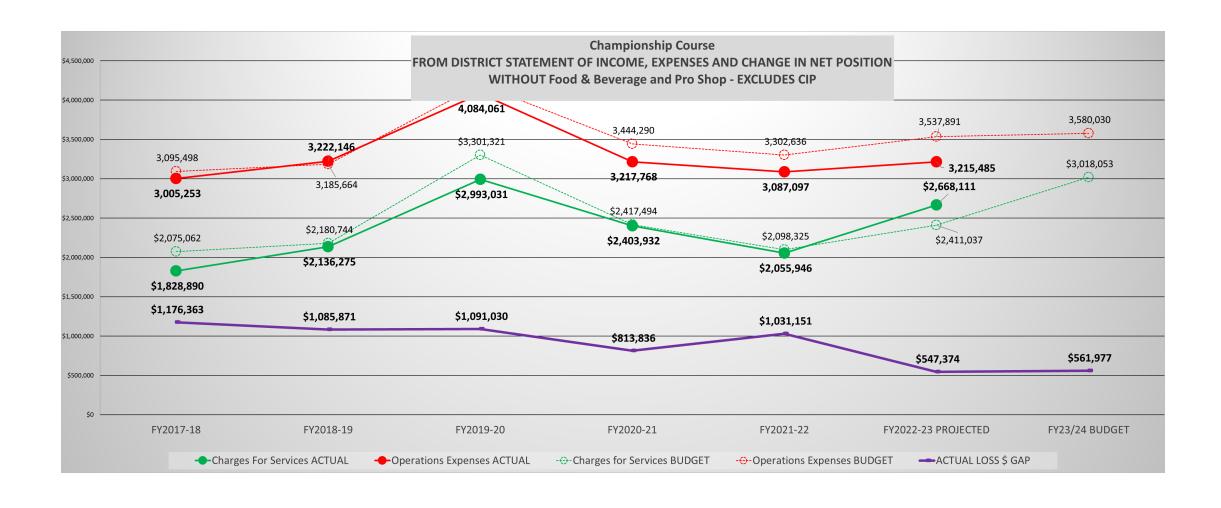
### What Is the Goal and How Do We Get There?

Championship Course - Build a Sustainable Approach

#### Address the "gap" between operational expenses and revenue

- a. Reduce Operational Expense budget to be more accurate
- b. Increase Revenue
  - Decrease tee time intervals
  - ii. Increase Non-PPH rates to competitive market rates **THEN**
  - iii. Evaluate options for PPH rate increases/play mix adjustments
- c. Identify the 2023-24 Targets and Monitor Results

# Championship Golf – Net Income (exclude Recreation Fee)



# How Do We REDUCE the "gap"?

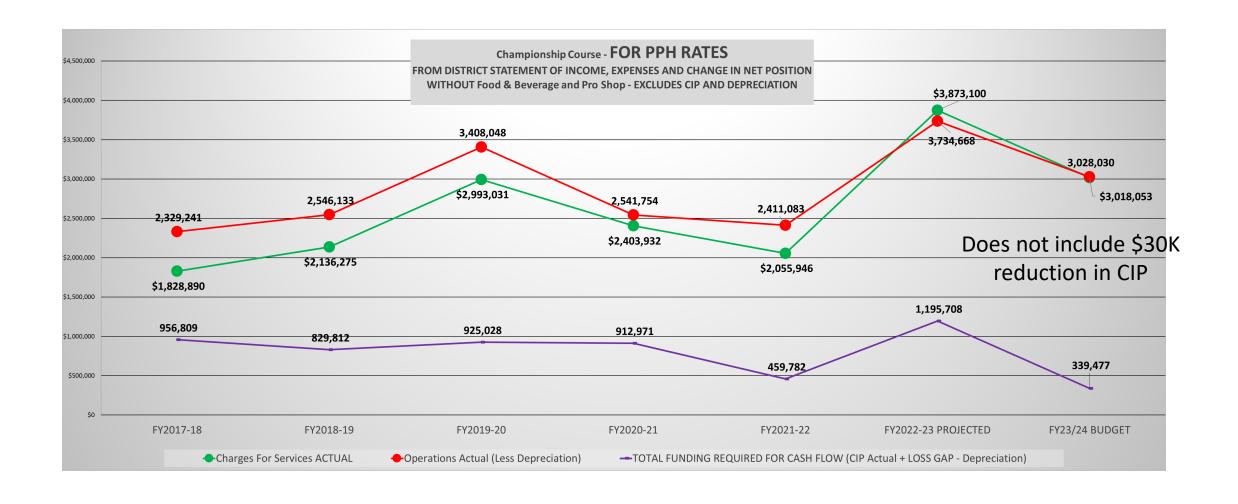
- a. Reduce Operational Expense budget to be more accurate
  - i. Adjust service levels grid on page 19 of the packet
  - ii. Staffing adjustments due to labor shortage
  - iii. Reviewing and decrease expense budgets details on pages 32-33 of packet with work continuing
- b. Increase Revenue
  - Decrease tee time intervals Increases embedded in the revenue projections
  - ii. Increase Non-PPH rates to competitive market rate **Market analysis** supports an 8% increase
  - iii. Evaluate options for PPH rate increases/play mix adjustments **8%** recommended along with elimination of adult All You Can Play Passes

# All You Can Play Pass Impacts



In 2022, the cost per round, excluding depreciation, capital and debt was \$98.58

# Championship Course

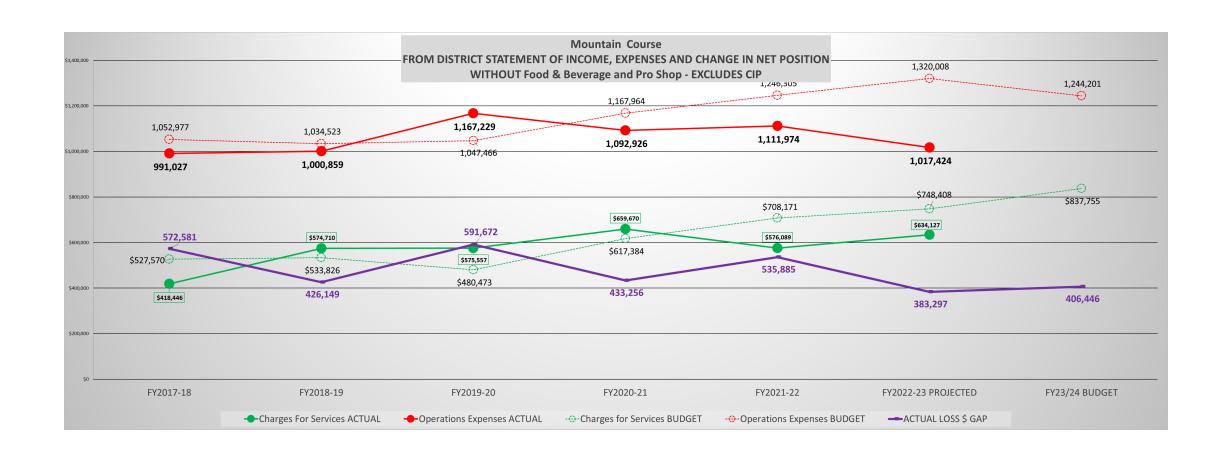


# How Do We REDUCE the "gap"?

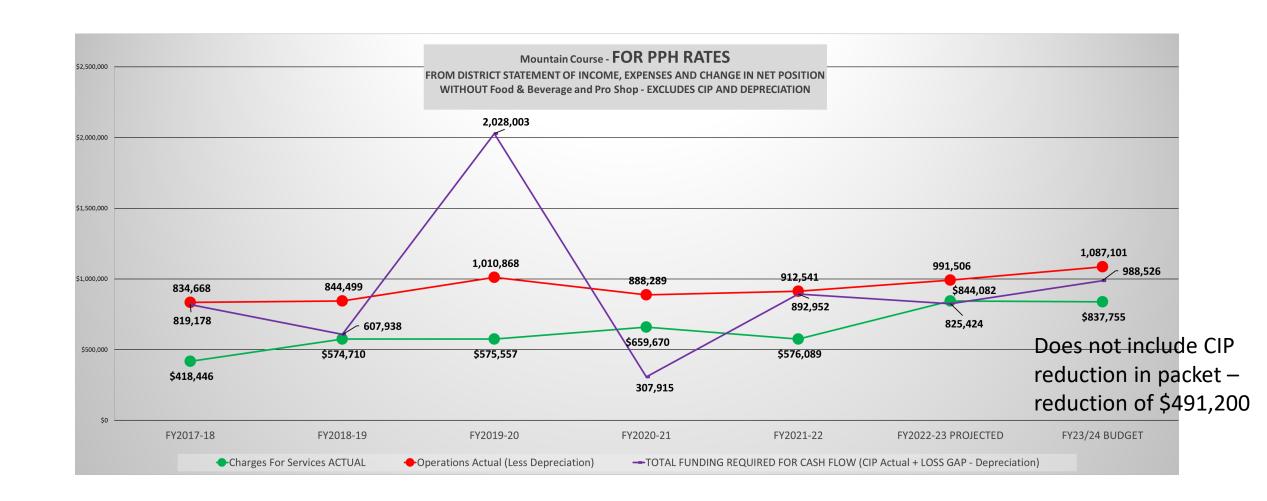
#### Mountain Course – Build a Sustainable Approach

- a. Reduce Operational Expense budget to be more accurate
  - i. Adjust service levels grid on page 19 of the packet
  - ii. Staffing adjustments due to labor shortage
  - iii. Reviewing and decrease expense budgets details on pages 32-33 of packet with work continuing
- b. Increase Revenue
  - Decrease tee time intervals Increases embedded in the revenue projections
  - ii. Increase Non-PPH rates to competitive market rate Market analysis supports an 12% increase
  - iii. Evaluate options for PPH rate increases/play mix adjustments 8% recommended along with elimination of adult All You Can Play Passes

## Mountain Golf – Net Income (exclude Recreation Fee)



#### Mountain Course



## Next Steps – Post Board Rate Decisions

- a. Closely Monitor Results
  - i. Food and Beverage
  - ii. Golf Utilization
  - iii. Play Mix
  - iv. Financial Reports
- b. Collaborate and Define Golf Club and Non-Profit Policies
  - i. How many clubs are reasonable?
  - ii. What are the requirements of a club?
  - iii. How many events?
  - iv. Black-out dates/times?
  - v. Bulk pre-bookings? What percent of tee times utilization?
  - vi. Amount of staff support efforts needed?
  - vii. Etc.